

PORTABLE BENCH for CHASSIS



model: BTK309-ST

The bench is composed by a "WORK TABLE" and the related "HOLDER STRUCTURE" composed by legs to be assembled.

The result is a more stable and transportable bench.

The bench is completed with the AXLE HOLDERS, two LEVERS and the FCM HEIGHT GAUGE.

The TOOLS KIT for "C" holder are supplied separately (on request).



FRONT DETAIL



REAR DETAIL



adjustable foot



HOLDER STRUCTURE DETAILS



Work Table: Chromatic treatment included *** Table Holder: Chromatic treatment on request All right reserved. Technical characteristics and dimensions can be modified without notice





ITEMS ON REQUEST / ADVISED:

LASER TOOLS KIT for "C" HOLDERS				
CODE	q.ty	Ref.	DESRIPTION	NOTE
KPI4LC (**)	2 x	KLA-800	LASER SOURCE	
	2 x	HUB-570	HUB for H = 57 mm (*)	(*) sizes: must be specified/confirmed
	2 x	PIN-220	PINS for Ø = 22 mm (*)	at the order. see page 5
	1 x	BCT-CML32	Solid Contrast	, ,



Laser Kit Convergence: code LKC-125 (**)



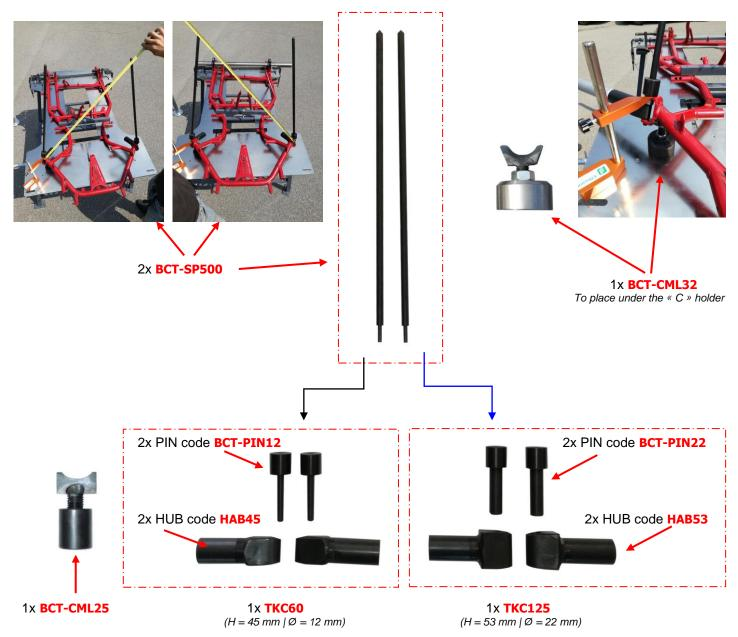
(**) Not included in the STANDARD EQUIPMENT. TO REQUEST SEPARATELY

ITEMS ON REQUEST

MECHANICAL TOOLS KIT for "C" HOLDERS					
CODE CODE q.ty Ref. DESRIPTION				DESRIPTION	NOTE
	TKC125	2 x	HAB53	Hab (H=53 mm*)	(*) sizes: must be
TKC16		2 x	BCT-PIN22	Pin (Ø22 mm*)	specified/confirmed at the order.
(**)	BCT-CML32	1 x		Contrast Solid	see page 5

MECHANICAL TOOLS KIT for "C" HOLDERS – MINI					
CODE CODE q.ty Ref. DESRIPTION NOTE					
	TKC60	2 x	HAB45	Hab (H=45 mm*)	(*) sizes: must be specified/confirmed at the order.
TKC08		2 x	BCT-PIN12	Pin (Ø12 mm*)	
(**)	BCT-CML25	1 x		Contrast Solid	see page 5

Ī	BCT-SP500	1 x	Couple of Reference Pins	
	DC: 0: 000	1 /	Couple of Reference Fine	



(**) Not included in the STANDARD EQUIPMENT. TO REQUEST SEPARATELY

ITEMS ON REQUEST

MECHANICAL TOOLS KIT for "C" HOLDERS						
CODE CODE q.ty Ref. DESRIPTION NOTE						
TI/607	TKC10	2 x	HAB53	Hab (H=53 mm *)	(*) sizes must be	
TKC27 (**)		2 x	BCT-CAM22	Pin (Ø22mm *)+ Reference for Camber	specified/confirmed at the order.	
	BCT-CML32	1 x		Contrast Solid	see page 5	

(**) Not included in the STANDARD EQUIPMENT. TO REQUEST SEPARATELY



	HAXLE HOLDERS					
q.ty CODE CODE DESRIPTION N		NOTE				
2 x	AXL.HOL50 (§)		Axle Holder for Ø 50 mm (§)	diw bobulari (2)		
		AXL.HOL50 (§)	AXL40 Adapter for AXLE Ø 40 mm (*)	(§) Included with Standard Equipment		
			AXL30	Adapter for AXLE Ø 30 mm (*)		
			AXL25 Adapter for AXLE Ø 25 mm (*)	(*) Sizes must be		
2 x	AXL.HOL40		Axle Holder for Ø 40 mm (*)	specified/confirmed		
2 x	AXL.HOL30		Axle Holder for Ø 30 mm (*)	at the order.		
2 x	AXL.HOL25		Axle Holder for Ø 25 mm (*)			

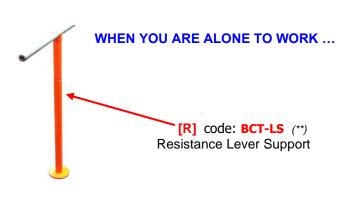


Assembled Axle Holder and Adapter











tel.: e-mail: sito web: +39 039 6902705 effeciemme@effeciemme.com www.effeciemme.com

P.IVA: 00958020968 - C.F.: 09417990158 - Iscritta nel Registro Imprese di Monza n° 40110 - R.E.A. di Monza Brianza n° 1290839

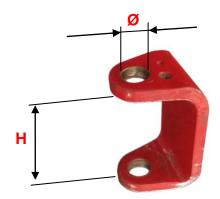
SUPPORTS "C": DIMENSIONS for CONSTRUCTION of the HUB and PINS

DATE:		CUSTOMER:	
CHASSIS	MODEL:		

Complete the table in the drawing below with measure in millimeters

Return to Effeciemme by e-mail to the following address: effeciemme@effeciemme.com

The Effeciemme undertakes to keep the data acquired in accordance with the laws in force



SAMPLE						
CHASSIS type:	H mm	Ø mm				
→ HAASE / TONY KART / BIREL / CRG	53	22,0				
→ ITALKART	53	11,8				
→ CHASSIS MINI for 60cc	45	12				
→ IPK	53	18				
→ NIAGARA FALLS	55	23				
→ YOURS						